

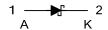
SD103AWS DIODE

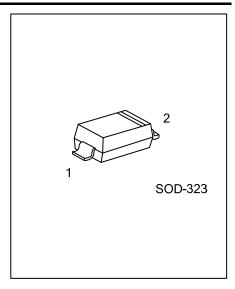
SCHOTTKY BARRIER SWITCHING DIODE

■ FEATURES

- * Low Forward Voltage Drop
- * Fast Switching
- * Negligible Reverse Recovery Time
- * Low Reverse Capacitance
- * Designed for Surface Mount Application
- * PN Junction Guard Ring for Transient and ESD Protection


■ SYMBOL



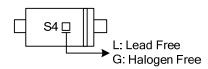


■ ORDERING INFORMATION

Order Number		Dookogo	Pin Assignment		Dooking	
Lead Free	Halogen Free	Package	1	2	Packing	
SD103AWSL-CB2-R SD103AWSG-CB2-R		SOD-323	Α	K	Tape Reel	



■ MARKING



www.unisonic.com.tw 1 of 3

SD103AWS DIODE

■ ABSOLUTE MAXIMUM RATINGS (Single Diode @T_A=25°C)

PARAMETER	SYMBOL	RATINGS	UNIT
Maximum repetitive Peak Reverse Voltage	V_{RRM}	40	V
Maximum DC Blocking Voltage	V_R	40	V
Working Peak Reverse Voltage	V_{RWM}	40	V
Maximum RMS Reverse Voltage	$V_{R(RMS)}$	28	V
Forward Continuous Current	I _{FM}	350	mA
Non-Repetitive Peak Forward Current at t _P ≤ 1.0s	I _{FSM}	1.5	Α
Power Dissipation	P _D	400	mW
Storage Temperature	T _{STG}	-65~+125	°C

Note: Absolute maximum ratings are those values beyond which the device could be permanently damaged. Absolute maximum ratings are stress ratings only and functional device operation is not implied.

■ THERMAL DATA

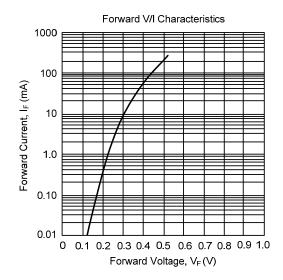
PARAMETER	SYMBOL	RATINGS	UNIT
Thermal Resistance Junction to Ambient	θ_{JA}	300	°C/W

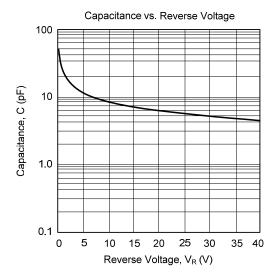
■ ELECTRICAL CHARACTERISTICS (T_A=25°C)

PARAMETER	SYMBOL	CONDITIONS	MIN	TYP	MAX	UNIT
Forward Voltage Drop	V _F	I _F =20mA			0.37	V
		I _F =200mA			0.60	V
Reverse Breakdown Voltage	BV _R	I _R =10μA	40			V
Peak Reverse Leakage Current	I _{RM}	V _R =30V			5.0	μΑ
Typical Reverse Recovery Time	t _{RR}	$I_F=I_R=50\sim200$ mA, $R_L=100\Omega$ recover to 0.1x I_R		10		ns
Typical Junction Capacitance	C_T	V _R =0V, f=1.0MHz		50		pF

SD103AWS DIODE

■ TYPICAL CHARACTERISTICS





UTC assumes no responsibility for equipment failures that result from using products at values that exceed, even momentarily, rated values (such as maximum ratings, operating condition ranges, or other parameters) listed in products specifications of any and all UTC products described or contained herein. UTC products are not designed for use in life support appliances, devices or systems where malfunction of these products can be reasonably expected to result in personal injury. Reproduction in whole or in part is prohibited without the prior written consent of the copyright owner. The information presented in this document does not form part of any quotation or contract, is believed to be accurate and reliable and may be changed without notice.